**Series BIO** 

कोड नं. Code No. 57/1

## **DESIGN OF QUESTION PAPER**

## **BIOLOGY** (Code - 044)

## CLASS XII (2014 -15)

Time: 3 hours Max. Marks: 70

## **UNIT-WISE BLUE PRINT**

Unit	Marks
1. Reproduction	14
2. Genetics and Evolution	18
3. Biology and Human Welfare	14
4. Biotechnology and its Applications	10
5. Ecology and Environment	14
Total	70

## **CHAPTER-WISE BLUE PRINT**

Sr. No.	UNIT	VSA	SA-I	SA-II	VBQ	LA	TOTAL
1.	Reproduction	1 (1)	1 (2)	2 (6)	-	1 (5)	5 (14)
2.	Genetics and Evolution	1 (1)	1 (2)	2 (6)	1 (4)	1 (5)	6 (8)
3.	Biology and Human Welfare	1 (1)	2 (4)	3 (9)	-	-	6 (14)
4.	Biotechnology and its Applications	-	1 (2)	1 (3)	-	1 (5)	3 (10)
5.	Ecology and Environment	2 (2)	-	4 (12)	-	-	6 (14)
	TOTAL	5 (5)	5 (10)	12 (36)	1 (4)	3 (15)	26 (70)

#### **NOTE:**

- 1. There is no overall choice.
- 2. However, an internal choice has been provided in one question of 2 marks, one question of 3 marks and all the three questions of 5 marks weightage.

# TYPOLOGY OF QUESTIONS

## **BIOLOGY (044)**

## CLASS XII (2014-15)

S. No.	Typology of Questions	Very Short Answer (VSA) (1 mark)	Short Answer-I (SA-1) (2 marks)	Short Answer-II (SA-II) (3 marks)	Value based question (4 marks)	Long Answer (LA) (5 marks)	Total Marks	% Weightage
1.	Remembering: (Know- ledge based Simple recall questions, to know specific focus, terms, concepts, principles, or theories, Identify define, or recite. information	2	1	1	1	-	7	10%
2.	Understanding (Com- prehension: To be familiar with meaning and to understand conceptually, interpret, compare, contrast, explain, paraphrase information)	E.	2	4	1	1	21	30%
3.	Application: (Use abstract information in concrete situation, to apply knowledge to new situations, use given content to interpret a situation, provide an example, or solve a problem)		2	4		1	21	30%
4.	High Order Thinking Skills (Analysis & Synthesis : Classify, compare, contrast, or differentiate between different pieces of information, organize and/or integrate unique pieces of information from a variety of sources)	2	1	1	ï	1 	10	14%
5.	Evaluation and Multi- Disciplinary: (Appraise, judge, and/or justify the value or worth of a decision or outcome, or to predict outcomes based on values)	1	-	2	1		11	16%
	Total	5×1=5	$5 \times 2 = 10$	$12 \times 3 = 36$	$4 \times 1 = 4$	$5 \times 3 = 15$	70(26)	100%

## **Series BIO**

कोड नं. Code No. 57/1

रोल नं.				
Roll No.				

परीक्षार्थी कोड को उत्तर-पुस्तिका के मुख-पृष्ठ पर अवश्य लिखें | Candidates must write the Code on the

title page of the answer-book.

- •कृपया जाँच कर लें कि इस प्रश्न-पत्र में म्द्रित-पृष्ठ 6 हैं |
- •प्रश्न-पत्र में दाहिने हाथ की ओर दिए गए कोड नम्बर को छात्र उत्तर-पुस्तिका के मुख-पृष्ठ पर लिखें |
- •कृपया जाँच कर लें की इस प्रश्न-पत्र में 26 प्रश्न हैं |
- कृपया प्रश्न का उत्तर लिखना शुरू करने से पहले, प्रश्न का क्रमांक अवश्य लिखें |
- •इस प्रश्न-पत्र को पढ़ने के लिए 15 मिनट का समय दिया गया है | प्रश्न-पत्र का वितरण पूर्वान्ह में 10.15 बजे किया जायेगा | 10.15 बजे से 10.30 बजे तक छात्र केवल प्रश्न-पत्र को पढ़ेंगे और इस अविध के दौरान वे उत्तर-पुस्तिका पर कोई उत्तर नहीं लिखेंगे |
- Please check that this question paper contains 6 printed pages.
- Code number given on the right hand side of this question papers should be written on the title page of the answer-book by the candidate.
- Please check that this question paper contains 26 questions.
- Please write down the serial number of the question paper before attempting it.
- 15 minutes time has been allotted to read this question paper. The question paper will be distributed at 10.15 a.m. From 10.15 a.m. to 10.30 a.m., the students will read the question paper only and will not write any answer on the answer-book during this period.

# जीव विज्ञान (सैधांतिक)

BIOLOGY (Theory)

निर्धारित समय : 3 घण्टे अधिकतम अंक : 70

Time allowed: 3 hours Maximum Marks: 70

#### General Instructions:

- 1. All questions are compulsory.
- 2. This question paper consists of four Sections A, B, C and D. Question number 1 to 5 in Section 'A' are of 1 mark each, 6 to 10 in Section 'B' are of 2 marks each, 11 to 22 in Section 'C' are of 3 marks each question and 24 to 26 in Section 'D' are of 5 marks each.
- 3. Question number 23 is a value based question for 4 marks.
- **4.** There is no overall choice. However, an internal choice has been provided in one question of **2** marks, one question of **3** marks and all the three questions of **5** marks weightage. A student has to attempt only one of the alternatives in such questions.
- 5. Wherever necessary, the diagrams drawn should be neat and properly labelled.

#### **SECTION A**

- 1. What stimulates the pituitary gland to secrete hormone responsible for parturition? Name the hormone.
- 2. Name the chromosomal disorder that is caused due to presence of an additional copy of X chromosome. Write the karyotype of the person suffering from this disorder.
- **3.** What is the economic value of *Sccharum officinarum*? Give two points.
- **4.** State *Allen's rule*.
- **5.** What is the unit of productivity in terms of energy and weight respectively?

## **SECTION B**

- **6.** What is 'Saheli'? Name the institute where it was it developed?
- 7. Write the two theories proposed by Oparin and Haldane.

#### OR

- a) Name the first human-like hominid. What was its brain capacity?
- b) Name the hominid that existed about 1.5 mya. What was its brain capacity?
- **8.** Name two organisms that cause Pneumonia. How is this disease transmitted to a healthy person? Give two points.

**9.** Name a, b, c and d in the following table:

Type of microbe	Scientific name	Commercial Product
Bacterium	a	Acetic acid
Bacterium	b	Butyric acid
Fungus	Monascus purpureus	С
Fungus	Trichoderma polysporum	d

**10.** Name the organism from where DNA polymerase used in PCR technique is obtained. State its role in genetic engineering. What is this DNA polymerase commonly called?

## **SECTION C**

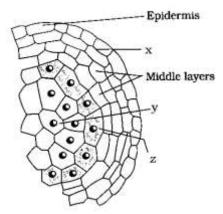
- 11. Explain the terms encystation and sporulation.
- **12.** a) Identify the following figure:



- b) Name the initial structure from which this structure has developed. Also write the ploidy of the initial structure.
- c) Draw and name the next mature stage and label the parts.

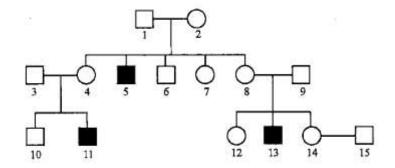
## OR

a) Identify the following figure:



- b) Name x, y and z in the above figure.
- c) Mention one characteristic feature and one function of 'z' in the above figure.

**13.** The pedigree chart given below shows the inheritance of haemophilia in one family. Study the pattern of inheritance and answer the questions given:



- a) Give all the possible genotypes of the members 4, 5 and 6 in the pedigree chart.
- b) A blood test shows that the individual 14 is a carrier of haemophilia. The member numbered 15 has recently married the member numbered 14. What is the probability that their first child will be a haemophilic male?
- 14. Draw a dinucleotide chain and label the following on it:
  - a) Components of a nucleotide
  - b) 5' end
  - c) N glycosidic linkage
  - d) Phosphodiester linkage

## 15. a) Expand MALT.

- b) Why are lymph nodes and bone marrow called lymphoid organs? Explain the function of each of them.
- **16.** Explain how sex is determined in honey bees. Draw a cross to support your answer.
- 17. a) Name the genus in which majority of the baculoviruses are present.
  - b) How can Baculovirus be used for integrated pest management in an ecologically sensitive area? Explain giving two reasons.

- **18.** a) Mention the cause and the body system affected by ADA deficiency in humans.
  - b) Name the vectors used for transferring ADA-DNA into the recipient cells in humans. Name the recipient cells.
  - c) How does gene therapy help in this case?
- **19.** a) List two adaptations in Kangaroo rats that help them to survive in absence of external source of water.
  - b) Explain Brood parasitism with the help of an example.
- **20.** a) Draw a simplified model of Phosphorous cycle and label all its parts.
  - b) What type of biogeochemical cycle is it?
- **21.** a) Plot a graph showing species area relationship. Also draw a log scale graph for the same.
  - b) What is the range of the value of 'Z'?
- **22.** a) Explain Biomagnification.
  - b) How does the biomagnification of DDT affect the population of fish eating birds?
- 23. Ramesh and his mother, both are suffering from Thalassemia whereas his father and brother, Suresh, are both normal. The father always blames the mother for Ramesh's illness. One day, Suresh, being a biology student, explained his father the reason why Ramesh has Thalassemia and how his mother is not responsible for the same and now everything is fine.
  - a) What is Thalassemia? What are its two types?
  - b) Give biological reason for why the mother is not the only one responsible for Ramesh's illness? Work out a cross to support your answer.
  - c) What values did Suresh show?

#### **SECTION D**

- **24.** a) How does pollination take place in Vallisneria and Zostera?
  - b) Differentiate between Autogamy, Geitonogamy and Xenogamy in two points each.

#### OR

- a) Draw a diagram of the human female reproductive system and label on it:
  - i) site of fertilisation of ova
  - ii) three walls of uterus
  - iii) uterine fundus
- b) Write a short note on the structure and function of mammary glands in human females.
- **25.** a) What is sickle cell anaemia? Why is it caused?
  - b) What happens to the mutant haemoglobin molecule in case of low oxygen tension?
  - c) Work out a cross between an unaffected homozygous male and an affected homozygous female.

#### OR

Explain the process of translation.

- **26.** a) With the help of diagrams show different steps involved in the formation of a recombinant DNA by action of restriction endonuclease enzyme EcoRI.
  - b) Name the technique that is used for separating the fragments of DNA cut by restriction endonuclease.
  - c) Name the substance used to stain the DNA fragments. Which colour does DNA fragments obtain on staining with this substance?

#### OR

- a) Name the source from which insulin was extracted earlier. Why is this insulin no longer in use by diabetic people?
- b) Explain the process of synthesis of insulin by Eli Lilly Company. Name the technique used by the company.
- c) How is the insulin produced by human body different from the insulin produced by the above mentioned company?

## SENIOR SCHOOL CERTIFICATE EXAMINATION

## **Marking Scheme - Biology (Theory)**

## **Expected Answers / Value Points**

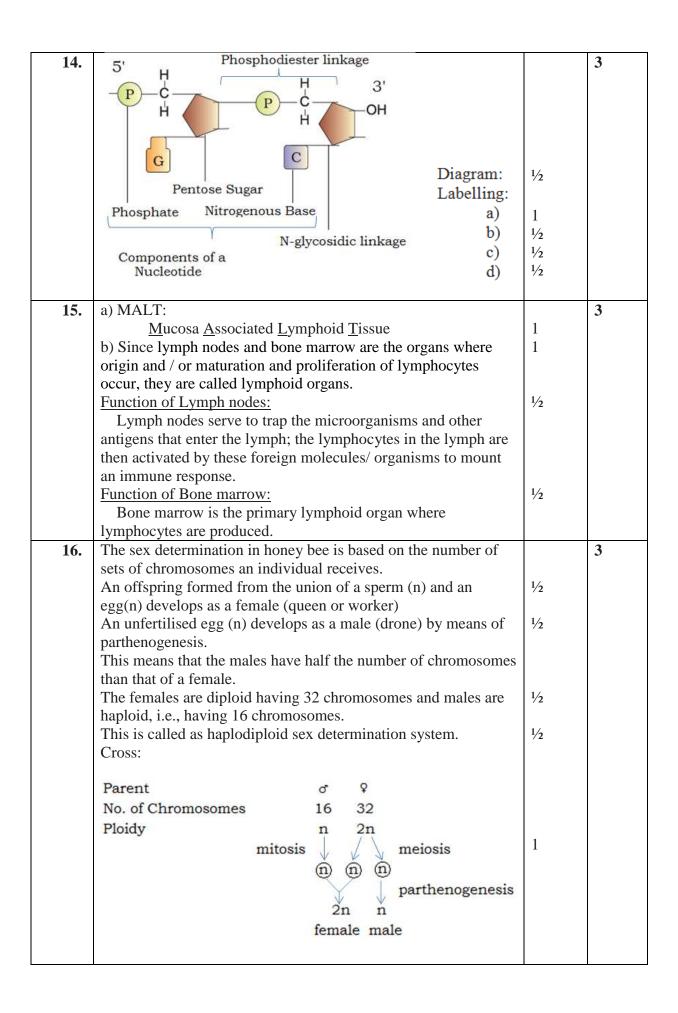
#### **General Instructions:**

## The Marking Scheme and mechanics of marking

- 1. In the marking scheme the marking points are separated by commas, one oblique line (/) indicates acceptable alternative, two oblique (//) indicate complete acceptable alternative set of marking points.
- **2.** Any words/phrases given within brackets do not have marks.
- **3.** Allow spelling mistakes unless the misspelt word has another biological meaning. Ignore plurals unless otherwise stated in the marking scheme.
- **4.** In any question exclusively on diagram no marks on any description. But in questions on descriptions, same value points may be marked on the diagrams as a substitute.
- **5.** All awarded marks are to be written in the left hand margin at the end of the question or its part.
- **6.** Place a tick (✓) in red directly on the key/operative term or idea provided it is in correct context. Place "Half-tick" ½ wherever there are ½ marks in the marking scheme. (Do not place tick indiscriminately just to show that you have read the answer).
- 7. If no marks are awarded to any part or question put a cross  $(\times)$  at incorrect value portion and mark it zero (in words only).
- **8.** Add up ticks or the half ticks for a part of the question, do the calculation if any, and write the part total or the question total in the left hand margin.
- **9.** Add part totals of the question and write the question total at the end. Count all the ticks for the entire question as a recheck and draw a circle around the question total to confirm correct addition.
- **10.** If parts have been attempted at different places do the totalling at the end of the part attempted last.
- **11.** If any extra part is attempted or any question is reattempted, score out the last one and write "extra".
- **12.** In questions where only a certain number of items are asked evaluate only that many numbers in sequence as is asked ignoring all the extra ones even if otherwise correct.
- **13.** Transcribe the marks on the cover page. Add up question totals. Recheck the script total by adding up circled marks in the script.
- **14.** Points/answer given in brackets in marking scheme are not so important and may be ignored for marking.

Q. No.	Expected Value point	Marks	Total
	SECTION - A		
1.	Foetal ejection reflex	1/2	1
	Oxytocin	1/2	
2.	Klinefelter's syndrome	1/2	1
	$karyotype \rightarrow XXY$	1/2	
3.	Thicker stems	1/2	1
	High sugar content	1/2	
4.	Mammals from colder climates generally have shorter ears and	1	1
	limbs to minimise heat loss		
5.	Energy $\rightarrow$ [Kcal m <sup>-2</sup> ]yr <sup>-1</sup>	1/2	1
	Weight $\rightarrow$ [g m <sup>-2</sup> ]yr <sup>-1</sup>	1/2	
	SECTION - B	•	
6.	Oral contraceptive for women	1	2
	CDRI - Central Drug Research Institute, Lucknow	1	
7.	i) The first form of life could have come from pre-existing non-	1	2
	living organic molecules like RNA, proteins etc.		
	ii) Formation of life was preceded by chemical evolution that	1	
	resulted in the formation of diverse organic molecules from		
	inorganic constituents		
	OR		
	a) <i>Homo habilis</i> ; 650 - 800 cc	1/2 + 1/2	2
	b) Homo erectus ;900 cc	1/2 + 1/2	
8.	Causal organisms:		2
	Streptococcus pneumoniae	1/2	
	Haemophilus influenzae	1/2	
	Transmission:		
	Inhalation of droplets or aerosols of infected person	1/2	
	Sharing things of infected person [or any other]	1/2	
9.	a) Acetobacter aceti	1/2	2
	b) Clostridium butylicum	1/2	
	c) Statins	1/2	
	d) Cyclosporin A	1/2	
10.	Thermus aquaticus	1/2	2
	It is a thermostable enzyme that can withstand the high	1/2	
	temperature used in denaturation and separation of two strands		
	of DNA; hence it can be used for number of cycles of	1/2	
	amplification.		
	Taq polymerase	1/2	

	SECTION - C		
11.	Under unfavourable condition the <i>Amoeba</i> withdraws its pseudopodia and secretes a three-layered hard covering or cyst around itself. This phenomenon is termed as <b>encystation</b> . When favourable conditions return, the encysted <i>Amoeba</i> divides by multiple fission and produces many minute amoeba or pseudopodiospores; the cyst wall bursts out, and the spores are liberated in the surrounding medium to grow up into many	1	3
	amoebae. This phenomenon is known as <b>sporulation</b> .	2	
12.	a) Globular embryo b) Zygote, 2n c)	1/2 1/2 + 1/2	3
	Suspensor  Embryo proper	1/2	
	Heart-shaped embryo	1/2	
	OR		
	<ul><li>a) Microsporangium</li><li>b) x → endothecium</li></ul>	1/2	2
	$y \rightarrow \text{microspore mother cell}$	1/2 1/2	3
	$z \rightarrow tapetum$	1/2	
	c) Characteristic: dense cytoplasm/multi-nucleated [any one]	1/2	
	Function: nourishes the growing pollen grains	1/2	
13.	a) Possible genotypes are:	72	3
13.	4 $\rightarrow$ XX <sup>h</sup>	1/2	3
	$5 \rightarrow X^{h}Y$ $X \rightarrow normal$	1/2	
	$6 \rightarrow XY$ $X^h \rightarrow \text{haemophilic}$	1/2	
	_	72	
	b) 14 15		
	X <sup>h</sup> X X <sup>h</sup> Y XX XY	1/2	
	7	1/2 + 1/2	
	25% chances of haemophilic male.	$\frac{1}{2} + \frac{1}{2}$	



		1	1
17.	Nucleopolyhedrovirus	1	3
	These viruses are excellent candidates for species-specific,	1/2	
	narrow spectrum insecticidal applications.	1/2	
	They have been shown to have no negative impacts on plants,	1/2	
	mammals, birds, fish or even on non-target insects.		
	This is especially desirable when beneficial insects are being	1/2	
	conserved to aid in an overall integrated pest management (IPM)		
	programme, or when an ecologically sensitive area is being		
	treated.		
18.	a) <u>Cause</u> : deletion of gene of adenosine deaminase	1/2	3
	Body system affected: Immune system	1/2	
	b) Vector: retrovirus	1/2	
	Recipient: Lymphocytes	1/2	
	c) A functional ADA cDNA is introduced into these	1/2	
	lymphocytes, which are subsequently returned to the patient.	, -	
	When such lymphocytes return to the blood, they are able to	1/2	
	synthesise ADA and the disorder is cured.	, 2	
	If this procedure is done in early embryonic stage then it		
	becomes a permanent cure.		
19.	Adaptations:		3
120	Internal fat oxidation (in which water is a by-product)	1/2	
	It also has the ability to concentrate its urine so that minimal	1/2	
	volume of water	/ 2	
	Brood Parasitism: Parasitism seen in birds wherein the parasitic	1/2	
	bird lays its eggs in the nest of a host bird and lets the host	/ 2	
	incubate them. During the course of evolution, the eggs of the	1	
	parasitic bird have evolved to resemble the host's egg in size	1	
	and colour to reduce the chances of the host bird detecting the		
	foreign eggs and ejecting them from the nest.		
	eg: Cuckoo lays its eggs in the nest of a crow	1/2	
20.	a)	/ 2	3
20.		21/2	3
	$\frac{1}{2}$	2/2	
	Consumers Producers		
	▼		
	1/ <sub>2</sub> Litter fall  Detritus ←		
	Definitio		
	Decomposition $\frac{1}{2}$		
	Decomposition /2		
	$\frac{1}{2}$ Uptake		
	Soil solution		
	Run off		
	↑ Weathering		
	Rock minerals		
	b) Sedimentary cycle	1/2	

21.	a)	1	3
	S = $CA^2$ $V \log S = \log C + Z \log A$ S = Species richness  A = Area $Z = \text{slope of the line}$ $C = Y - \text{intercept}$ [any two]  b) Value of $Z = [0.1 \text{ to } 0.2]$	1/2 + 1/2	
22.	Biomagnification:	1/	3
	a) Biomagnification refers to increase in concentration of the	1/2	
	toxicant at successive trophic levels.  This happens because a toxic substance accumulated by an	1/2	
	organism cannot be metabolised or excreted, and is thus passed	/2	
	on to the next higher trophic level.		
	b) If it starts at 0.003 ppb in water, it can ultimately can	1	
	reach 25 ppm in fish-eating birds, through biomagnification.	1/2	
	High concentrations of DDT disturb calcium metabolism in birds, which causes thinning of eggshell and their premature	1/2	
	breaking, eventually causing decline in bird populations	/ 2	
23.	Thalassemia:		4
	a) Thalassemia is an <u>autosome -linked recessive</u> blood disease	1/2	
	transmitted from parents to the offspring when both the partners	1/2	
	<ul><li>are unaffected carrier for the gene (or heterozygous).</li><li>b) [Answer depends on person to person]</li></ul>		
	Cross:		
	Parent & Parent & Q		
	Genotype TT TxTx Genotype TTx TxTx		
	Gametes (T) (T) (TS) Gametes (T) (TS) (TS) (TS) (TS) (TS) (TS) (TS)	$\frac{1}{2} + \frac{1}{2}$	
		/2 T 72	
	Progeny TT* TT* TT* Progeny TT* TT* T*T*		
	Progeny TTX TTX TTX Progeny TTX TTX TXTX  I		
	In the first cross, the father is shown to be healthy, and all the	1/2	
	progenies are also healthy but carrier. This is not the case	/ 2	
	because Ramesh has the disease.		
	In the second cross, the father is shown to be a carrier of a	1/2	
	mutant thalassemia gene and there are 50% chances of the progeny to have the disease.		
	Since the mutant gene is expressed in his son, he is a carrier of		
	the disease.		
	So the father is also responsible for Ramesh's illness.		
	Values shown by Suresh:	17	
	<ul><li>General awareness</li><li>Intellectual thinking [or any other]</li></ul>	$\frac{1}{2}$ $\frac{1}{2}$	
	- interectual tilliking [or any other]	72	

		SECTION -	D		
24.	a) In Vallisneria, the by the long stalk and released on to the sur	female flowers reach the male flowers or p	the surface of water	1/2	5
	They are carried pass eventually reach the f	ively by water curren female flowers and th	e stigma.	1/2	
	In Zostera, female flo pollen grains are rele	ased inside the water.		1/2	
	Pollen grains in many and they are carried preach the stigma and	passively inside the w	_	1/2	
	b)	T	T		
	Autogamy Transfer of pollen grains from the anther to the stigma of the same flower	Geitonogamy  Transfer of pollen grains from the anther to the stigma of another flower of the same	Xenogamy Transfer of pollen grains from anther to the stigma of a different plant	11/2	
	No genetic variations seen	plant. No genetic variations seen	Genetic variations are seen	1½	
	a) Female reproduct	tive system: Uterine fundus 1/2	Isthmus Ampulla (2)		
	Endometrium Myometrium Perimetrium	Ova Ova Cervic Cervic Vagini	Fimbriae c cal canal	2½	
	b) The mammary glace contain glandular tiss	1/2			
	The glandular tissue of mammary lobes control	aining clusters of cell	s called alveoli.	1/2	
	The cells of alveoli so (lumens) of alveoli.			1/2	
	The alveoli open into lobe join to form a m	ammary duct.		1/2	
	which is connected to sucked out.	•	ler mammary ampulla ugh which milk is	1/2	

25.	a) This is an autosome linked recessive trait that can be transmitted from parents to the offspring when both the partners are carrier for the gene (or heterozygous).	1	5
	The defect is caused by the substitution of Glutamic acid (Glu) by sickle-cell anaemia Valine (Val) at the sixth position of the	1	
	beta globin chain of the haemoglobin molecule.  The substitution of amino acid in the globin protein results due to the single base substitution at the sixth codon of the beta	1	
	globin gene from GAG to GUG. b) The mutant haemoglobin molecule undergoes polymerisation	1	
	under low oxygen tension causing the change in the shape of the RBC from biconcave disc to elongated sickle like structure.	1	
	c) Cross: Parent		
	Genotype HbAHbA Hb8Hb8  Gametes HbAHbA Hb8Hb8	1	
	Fertilisation		
	Progeny HbaHbs HbaHbs HbaHbs [All carrier progenies]  OR		
	a) <b>Translation</b> refers to the process of polymerisation of amino acids to form a protein polypeptide chain.	1/2	
	It can divided into the following steps:  i) Activation of amino acid and transfer to t-RNA: In the first phase amino acids are activated in the presence of ATP and	1	
	linked to their cognate t-RNA– a process commonly called as charging of tRNA or aminoacylation of t-RNA.		
	ii) Transfer of cognate t-RNA to ribosome: The t-RNA and m-RNA from nucleus are transferred to the ribosome where the m-RNA binds to the smaller sub-unit(30-S)	1/2	
	<b>iii) Initiation:</b> As the UAC anti-codon of the t-RNA matches with the first triplet code AUG of the m-RNA, the smaller	1	
	subunit of ribosome joins the complex in the presence of Mg <sup>+2</sup> . Immediately the larger subunit joins in and the t-RNA <sup>met</sup> occupies the Promoter site (P site) of the larger sub-unit. Till		
	then a new cognate t-RNA with some other amino acid (for eg. glycine) binds with the acceptor site (A site) of the larger sub-		
	unit (50-S).  iv) Elongation: As the m-RNA slides on the smaller subunit,		
	t-RNA <sup>met</sup> now occupies the Exit site (E site) of the larger sub- unit. At the same time the t-RNA <sup>gly</sup> complex occupies the P site of the ribosome. The methionine group gets detached from the t-RNA <sup>met</sup> complex and binds with the amino acid of the second cognate t-RNA (ie: glycine of the t-RNA <sup>gly</sup> complex). The bond	1½	
	formation takes place by the reaction of -COOH of the first amino acid with the -NH <sub>2</sub> of the second forming a peptide bond (-CO-NH-) with the loss of water.		

	This step continues several times until a stop codon is reached		
	on the m-RNA.		
	v) <b>Termination</b> : As the stop codons do not code for any of the		
	amino acid, the process of translation is terminated and the		
	polypeptide chain is released.		
	Polypopular channels	1/2	
26.	a)		5
	The enzyme cuts both DNA EcoRI cuts the DNA between bases		
	strands at the same site G and A only when the sequence GAATTC is present in the DNA	1	
	Vector DNA Foreign DNA		
	XX CX CHILDREN CX	1/	
	G A A T T G G A A T T T G G A A A T T T T	1/2	
	ADDITATE TO THE PARTY OF THE PA		
	EcoR1		
	Sticky end		
	Sticky end	1	
	DNA fragments join at sticky ends		
		1	
	Recombinant DNA		
	b) Gel electrophoresisis	1/2	
	c) Ethidium bromide; Bright orange	$\frac{1}{2} + \frac{1}{2}$	
	OR	1./	
	a) Insulin was extracted from the pancreas of slaughtered cattle	1/2	
	and pig. However this insulin caused patients to develop some	1/2	
	kind of allergy and reactions to foreign protein.	1	
	b) Eli Lilly an American company prepared two DNA sequences corresponding to A and B, chains of human insulin and	1	
	introduced them in plasmids of $E$ . $coli$ to produce insulin chains.		
	Chains A and B were produced separately, extracted and		
	combined by creating disulphide bonds to form human insulin.	1	
	c) In humans, insulin is synthesised as a pro-hormone (like a		
	pro-enzyme, the pro-hormone also needs to be processed before	1	
	it becomes a fully mature and functional hormone) which		
	contains an extra stretch called the C peptide.		
	Proinsulin		
	5-8 A peptide	1	
	Insulin		
	+ B peptide		
	Free C peptide		